Electrochemically Triggerred Swinging of a [2]-Catenate

Aude Livoreil, Christiane O. Dietrich-Buchecker, and Jean-Pierre Sauvage*

> Laboratoire de Chimie Organo-Minérale UA 422 au CNRS, Faculté de Chimie Université Louis Pasteur, 67000 Strasbourg, France

> > Received April 19, 1994

Bistability is an essential property for imaging and information storage. Whereas spectacular results have recently been obtained with molecular assemblies and solids,^{1,2} the phenomenon at the single molecule level is still very limited.^{1,3} In relation to molecular bistability, an inorganic example has recently been described which demonstrates electrochemical hysteresis.⁴ Some other related systems of linkage isomerism induced by a redox process have also been reported.5-7

We would now like to report a linkage isomerism reaction based on a new principle and utilizing a [2]-catenate, i.e., a transition metal complex whose organic backbone consists of two interlocked coordinating rings.8 The interconversion between both forms of the complex is electrochemically triggered and corresponds to the sliding motion of one ring within the other. It leads to a profound rearrangement of the compound and can thus be regarded as a complete metamorphosis of the molecule.

The principle of the process is explained in Figure 1. Essential is the difference of preferred coordination number (CN) for the two different redox states of the metal: CN = 4 for copper(I) and CN = 5 (or 6) for copper(II).

The organic backbone of the asymmetrical catenate consists of a 2,9-diphenyl-1,10-phenanthroline (dpp) bidentate chelate included in one cycle and, interlocked to it, a ring containing two different subunits: a dpp moiety and a terdentate ligand, 2, 2', 6', 2''terpyridine (terpy). Depending upon the mutual arrangement of both interlocked rings, the central metal atom (copper, for instance) can be tetrahedrally complexed (two dpp's) or 5-coordinate (dpp + terpy). Interconversion between these two complexing modes results from a complete pirouetting of the two-site ring. It can, of course, be electrochemically induced by taking advantage of the different geometrical requirements of the two redox states of the copper(II)/copper(I) couple. From the stable tetrahedral monovalent complex, oxidation leads to a 4-coordinate Cu(II) state which rearranges to the more stable 5-coordinate compound. The process can be reversed by reducing the divalent state to the 5-coordinate Cu(I) complex obtained as a transient species before a changeover process takes place to afford back the starting tetrahedral monovalent state.

The synthetic strategy and the structures of the compounds made are given in Figure 2. The method is derived from the previously reported procedure developed for making various interlocking ring systems.⁸

(5) Many examples of linkage isomerization processes involving $[Ru(NH_3)_5(L)]^{3+/2+}$ are known, with L being an ambidentate ligand; see, for instance: Katz, N. E.; Fagalde, F. *Inorg. Chem.* **1993**, *32*, 5391–5393 and references cited therein.

(6) Geiger, W. E.; Salzer, A.; Edwin, J.; von Philipsborn, W.; Piantini, U.; Rheingold, A. L. J. Am. Chem. Soc. 1990, 112, 7113-7121. Richards, T. C.; Geiger, W. E. J. Am. Chem. Soc. 1994, 116, 2028-2033.

 (7) Roth, T.; Kaim, W. Inorg. Chem. 1992, 31, 1930–1933.
 (8) Dietrich-Buchecker, C. O.; Sauvage, J.-P. Bioorg. Chem. Frontiers
 1991, 2, 195–248. Dietrich-Buchecker, C. O.; Sauvage, J.-P. Chem. Rev. 1987, 87, 798-810.

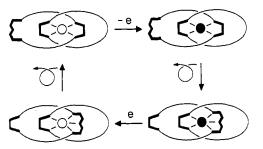


Figure 1. Principle of the electrochemically triggerred rearrangement of an asymmetrical [2]-catenate. The stable 4-coordinate monovalent complex [top left, the white circle represents Cu(I)] is oxidized to an intermediate tetrahedral divalent species [top right, the black circle represents Cu(II)]. This compound undergoes a complete reorganization process to afford the stable 5-coordinate Cu(II) complex (bottom right). Upon reduction, the 5-coordinate monovalent state is formed as a transient (bottom left). Finally, the latter undergoes the conformational change which regenerates the starting complex.

5.5'-Dimethyl-2.2'.6'.2"-terpyridine (1) was prepared from 2-acetyl-5-picoline according to a recently described methodology.⁹ 2 was generated from 1 and LDA as a deep red compound. It was reacted with 1-bromo-2-(2'-tetrahydropyranyl)ethane to afford 3 (45% from 1). Deprotection by HCl leads to 4 (81%), which is converted first to the dimesylate 5 in 71% yield by reaction with CH_3SO_2Cl and then to the dibromo derivative 6 by reacting 5 and anhydrous LiBr in acetone (95%).

7¹⁰ and 6 were reacted in DMF (60 °C under argon) in the presence of Cs₂CO₃ under experimental conditions similar to those used previously for making related macrocycles.¹⁰ 8 was obtained as a white solid in 57% yield.

The threaded precursor 9+ was formed quantitatively by mixing stoichiometric amounts of $[Cu(CH_3CN)_4^+][PF_6^-]$, 8, and 7 in CH₃CN-CH₂Cl₂-DMF (15:25:25 v/v) at room temperature. $[9^+][PF_6^-]$ is a deep red solid. The cyclization reaction leading to the copper(I) catenate 10⁺ was carried out by slowly adding a DMF solution of a mixture of $[9^+][PF_6^-]$ and the diiodo derivative of hexa(ethylene glycol), ICH₂(CH₂OCH₂)₅ CH₂I, to a vigorously stirred suspension of Cs₂CO₃ in DMF, at 60 °C under argon. $[10^+][PF_6^-]$ was obtained in 10% yield as an intense red crystalline solid.11

By applying the principle of Figure 1 to 10^+ , it is clear that for the same oxidation state (either Cu(I) or Cu(II)), the two forms should display significantly different physical properties. In particular, it is expected that the spectroscopic and electrochemical properties of the divalent copper catenates depend strongly on the coordination number of the metal.¹² This could be demonstrated by oxidizing the copper(I) catenate 10^+ and subsequently monitoring the absorption spectrum and the redox properties of the divalent complex obtained as a function of time. $10_{(4)}^{2+}$, the tetrahedral Cu(II) species (the subscript 4 indicates the coordination number) obtained immediately after oxidation, either by Br₂ or via electrolysis, is a deep green complex in solution $(\lambda_{max} = 670 \text{ nm}; \epsilon = 830 \text{ M}^{-1} \text{ cm}^{-1} \text{ in CH}_3\text{CN})$. This is in agreement with previous studies on another copper catenate (Cu(II): $\lambda_{max} = 685 \text{ nm}; \epsilon = 800 \text{ M}^{-1} \text{ cm}^{-1} \text{ in CH}_2\text{Cl}_2$). The electronic spectrum of the oxidized solution changes with time.

© 1994 American Chemical Society

⁽¹⁾ Kölle, U. Angew. Chem., Int. Ed. Engl. 1991, 30, 956-958 and references therein. Gütlich, P.; Poganiuch, P. Angew. Chem., Int. Ed. Engl. 1991, 30, 975-977 and previous work by the same group.

⁽²⁾ Kahn, O.; Kröber, J.; Jay, C. Adv. Mater. 1992, 4, 718-728. Kröber, ; Codjovi, E.; Kahn, O.; Grolière, F.; Jay, C. J. Am. Chem. Soc. 1993, 115, 9810-9811

Bolvin, H.; Kahn, O.; Vekhter, B. New J. Chem. 1991, 15, 889–895.
 Sano, M.; Taube, H. J. Am. Chem. Soc. 1991, 113, 2327–2328; Inorg. Chem. 1994, 33, 705-709.

⁽⁹⁾ Jameson, D. L.; Guise, L. E. Tetrahedron Lett. 1991, 32, 1999-2002. (10) Dietrich-Buchecker, C. O.; Sauvage, J.-P. Tetrahedron Lett. 1983, 24, 5091-5094; Tetrahedron 1990, 46, 503-512.

⁽¹¹⁾ All the new compounds were characterized by ¹H NMR (200 MHz). (11) An the new composition were characterized by 11 (March 200 Jin 2), UV-vis, and mass spectroscopy. [10⁺] [PF₆-]: visible absorption spectrum (MLCT band), $\lambda_{max} = 437 \text{ nm}, \epsilon = 2500 \text{ M}^{-1} \text{ cm}^{-1}; \text{ FAN-MS, molecular ion peak at 1350.2 (calcd for 10⁺, 1350.47). (12) For recent studies on 5-coordinate Cu(I) and Cu(II) complexes with$

imine-type ligands, see: Goodwin, J. A.; Stanbury, D. M.; Wilson, L. J.; Eigenbrot, C. W.; Scheidt, W. R. J. Am. Chem. Soc. 1987, 109, 2979–2991. Goodwin, J. A.; Bodager, G. A.; Wilson, L. J.; Stanbury, D. M.; Scheidt, W. R. Inorg. Chem. 1989, 28, 35–42. Goodwin, J. A.; Wilson, L. J.; Stanbury, D. M. Scheidt, M. R. J. Goodwin, J. A.; Wilson, L. J.; Stanbury, D. M.; Scott, R. A. Inorg. Chem. 1989, 28, 42-50.

9400 J. Am. Chem. Soc., Vol. 116, No. 20, 1994

Communications to the Editor

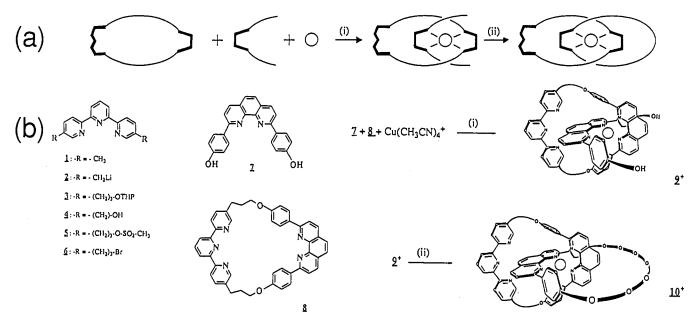


Figure 2. (a) Strategy used for constructing a two-binding-mode [2]-catenate. The starting macrocycle incorporates two different chelates: (i) the gathering and threading step and (ii) the cyclization reaction. The circle represents Cu(I). (b) The compounds made in the present work and the catenate formation reaction. (i) Room temperature, CH₃CN; (ii) 60 °C, DMF, Cs₂CO₃, ICH₂(CH₂OCH₂)₅CH₂I.

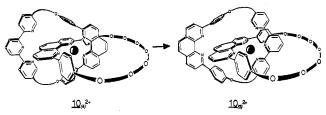


Figure 3. Changeover reaction $10_{(4)}^{2+} \rightarrow 10_{(5)}^{2+}$ [the black circle represents Cu(II)].

A drastic intensity decrease around 670 nm is observed within a few days to give a pale yellow-green complex. This slow process is in agreement with the changeover reaction represented in Figure 3 and leading to the 5-coordinate copper(II) complex $10_{(5)}^{2+}$, in which a coordinated dpp chelate has been replaced by the incoming terpy unit belonging to the same cycle. The spectral properties of the starting species $10_{(4)}^{2+}$ and its isomeric product $10_{(5)}^{2+}$ are in accordance with the coordination number and the geometry assumed around each copper center.^{12,13} Interestingly, the transformation of Figure 3 is accompanied by a change in the electrochemical properties of the complex, paralleling the spectroscopic changes. As expected, the tetrahedral copper complex has a relatively high redox potential,

$$10_{(4)}^{2+}/10_{(4)}^{+}$$
: $E^{\circ} = +0.63 \text{ V vs SCE in CH}_{3}CN$

whereas the 5-coordinate species has a slightly negative potential, pointing to the greater stabilization of the divalent copper than in the 4-coordinate species,

$$10_{(5)}^{2+}/10_{(5)}^{+}$$
: $E^{\circ} = -0.07 \text{ V}$

The electrochemical processes are reversible ($\Delta E p \sim 60 \text{ mV}$) for both complexes. Both methods (electrochemical and spectroscopic) afford similar kinetics. The conversion $10_{(4)}^{2+} \rightarrow 10_{(5)}^{2+}$ is first-order, with a rate constant of 2×10^{-5} s⁻¹ at 20 °C in CH₃CN.

Finally, reduction of $10_{(5)}^{2+}$ can quantitatively be carried out

by electrolysis to regenerate the starting copper(I) complex:

$$10_{(5)}^{2+} \rightarrow 10_{(5)}^{+} \rightarrow 10_{(4)}^{+}$$

Preliminary electrochemical studies indicate that the rearrangement $10_{(5)}^+ \rightarrow 10_{(4)}^+$, which restores the initial species, is relatively fast in CH₃CN (seconds). The changeover process of the monovalent complex, $10_{(5)}^+ \rightarrow 10_{(4)}^+$, is much faster than the reverse rearrangement on the divalent copper complex. The sliding process has to involve decoordination of the metal at some stage, and, clearly, this step is expected to be much slower for Cu(II) than for Cu(I) due to the greater charge of the former cation. Previous kinetic studies on the metalation reaction of a catenand and involving related sliding motions pointed to the importance of the nature of the metal center and the oxidation state,14 in accordance with the present observation. The reaction cycle of Figure 1 could thus be completed. The overall process is related to some other conformational changes involving catenanes and rotaxanes, as recently reported by others on purely organic compounds.15

Acknowledgment. We thank the CNRS for financial support, the Région Alsace for a fellowship to Aude Livoreil, and Dr. J.-P. Collin (Strasbourg) for help with electrochemical studies and for fruitful discussions.

Supplementary Material Available: Electronic spectra and electrochemical properties of both forms of the copper catenate (2 pages). This material is contained in many libraries on microfiche, immediately follows this article in the microfilm version of the journal, and can be ordered from the ACS; see any current masthead page for ordering information.

⁽¹³⁾ Dietrich-Buchecker, C.; Sauvage, J.-P.; Kern, J.-M. J. Am. Chem. Soc. 1989, 111, 7791-7800.

⁽¹⁴⁾ Albrecht-Gary, A.-M.; Dietrich-Buchecker, C.; Saad, Z.; Sauvage, J.-P. J. Am. Chem. Soc. 1988, 110, 1467-1472.
(15) Philp, D.; Stoddart, J. F. Synlett 1991, 445-458 and references therein. Ashton, P. R.; Brown, C. L.; Chrystal, E. J. T.; Parry, K. P.; Pietraskiewicz, M.; Spencer, N.; Stoddart, J. F. Angew. Chem., Int. Ed. Engl. 1991, 30, 1042-1045. Ballardini, R.; Balzani, V.; Gandolfi, M. T.; Prodi, L.; Venturi, M.; Bolt, D.; Pietraskiet, L. E.; Stodtart, L. E. Angew. Chem., Int. Ed. Engl. 1991, 30, 1042-1045. M.; Philp, D.; Ricketts, H. G.; Stoddart, J. F. Angew. Chem., Int. Ed. Engl. 1993. 32. 1301-1303.